



Earnings Presentation Q4FY22 and FY22

# **Table of Contents**



*	Awards and Accolades	04 - 05
*	Highlights & Financial Performance for Q4FY22	06 - 07
*	FY22 Highlights	08 - 09
*	5-year Financial Performance Trend	10 – 11
*	Debt Profile	12
*	Shareholding Pattern	13
*	Outlook	14
*	Annexures	16



#### **Disclaimer**



No representation or warranty, express or implied, is made as to, and no reliance should be placed on, the fairness, accuracy, completeness or correctness of the information or opinions contained in this presentation. Such information and opinions are in all events not current after the date of this presentation. Certain statements made in this presentation may not be based on historical information or facts and may be "forward looking statements" based on the currently held beliefs and assumptions of the management of the Company, which are expressed in good faith and in their opinion reasonable, including those relating to the Company's general business plans and strategy, its future financial condition and growth prospects and future developments in its industry and its competitive and regulatory environment. Forwardlooking statements involve known and unknown risks, uncertainties and other factors, which may cause the actual results, financial condition, performance or achievements of the Company or industry results to differ materially from the results, financial condition, performance or achievements expressed or implied by such forward-looking statements, including future changes or developments in the Company's business, its competitive environment and political, economic, legal and social conditions. Further, past performance is not necessarily indicative of future results. Given these risks, uncertainties and other factors, viewers of this presentation are cautioned not to place undue reliance on these forward-looking statements. The Company disclaims any obligation to update these forward-looking statements to reflect future events or developments. This presentation is for general information purposes only, without regard to any specific objectives, financial situations or informational needs of any person. This presentation does not constitute an offer or invitation to purchase or subscribe for any securities of the Company by any person in any jurisdiction, including India and the United States. No part of it should form the basis of or be relied upon in connection with any investment decision or any contract or commitment to purchase or subscribe for any securities. The Company may alter, modify or otherwise change in any manner the content of this presentation, without obligation to notify any person of such change or changes. This presentation may not be copied or disseminated in any manner.

#### **Awards & Accolades**



- ❖ UFlex won 11 titles at the SIES SOP Star Awards 2021 across its businesses: 'Kraftika' Paper-based tubes by FlexiTubes from UFlex for Wow Skin Science (President's Award for Sustainability & Innovation); Oxygen Barrier Coatings by Chemicals for Flexible Packaging Application; Flexgreen NW Series 'UV LED Inks' by Chemicals for Label Industry; Water-based White Adhesive 'Flexbond WB White' by Chemicals for flexible film & paper laminates used in food and non-food packaging applications; 'F-PGS' Transparent High Barrier Polyester film by Packaging Films for Food & Beverage Packaging Applications; 'F-MSH' Super Matte Polyester Film by Packaging Films for Printing and Laminating Applications; Security Hologram with Registered Printing by Holography for Man Matters; High Barrier Mono-polymer Recyclable Bags by Flexible Packaging for Pet Food Packaging for Nestle Purnia; Specialized Matt Finish PET with High Haze Printing effect in 3kg & 12kg Pouches by Flexible Packaging for Fidele; 'Centre Seal Pouch Making Machine' with Registered Holographic Center Strip by Engineering for Flexible Packaging Applications; 'Asepto' Holographic Pack by Asepto for ORS+Zinc Solution Electral−Z by FDC
- ❖ UFlex won the TPCI MSME Export Excellence Award 2022 for innovation leader in Flexible Packaging.
- UFlex food compliant water-based ink FLEXAQUAPAP for Food Wraps by Chemicals business outshines at WorldStar 2022 awards for its ability to meet business and sustainability goals
- UFlex Chemicals Business won Apex Green Leaf Award 2020 Platinum Category for Environment Excellence Category (Awarded in Nov2021)
- Recognized with Mahatma Award in CSR Excellence and Sustainability for its impactful work on Water Conservation and Resource Management in Noida villages
- ❖ AIMCAL 2021 'Sustainability of the Year Award' for BOPET blister pack film F-ISB-M
- ❖ UFlex won an award at the AIMCAL Awards 2021 in the "Product of the Year" category for its non-woven block bottom re-closable bags for rice packaging

#### **Awards & Accolades**



UFlex won a whopping 18 awards at IFCA STAR AWARDS 2021 for Innovation, Creativity and Best Branding via Packaging: Non-woven block bottom bags for Ripuraj Rice; Hot seal pinch concept WPP bags for Mahmood Rice; Value-added 3D pouch packaging for Al-Fanoos Coffee; Standee pouches with metallized PE & matt effect for cable packaging for Hills Cab; Stand-up hot fill decoction pouches for Araku Filter Coffee; Resource efficient pouches for Naturohabit Fresh Beauty Products and Cosmetics; Non-woven bags with high tensile strength and barrier properties for poultry feed packaging for Promois International; 360 degree reverse printing technology for Streax Serum Shine Conditioner; Dhoop Chhao textile printing using foil; Holographic PVC – pharma blister pack for Sumo by Alkem Laboratories; Registered lens technology with holographic labels for Sona Sikka; Security labels with registered de-metallization; Printing security documents for Education sector; Holographic lens effect and hidden security features for Taycon Natural Potato Snacks; Handembossing effects with laser etched cylinders for OM Vinyls; Pyramid effect on artificial leather(PU) for OM Vinyls; Flexseal blister coating for sealing PET/PVCBlisters & fold-over packaging applications; Asepto Foil stamping feature for Fresca Mango Juice 200ml packs







# **Highlights for Q4FY22**



- Commissioned brownfield project of Liquid Aseptic packaging business at Sanand, Gujrat doubling its capacity to 7 bn packs p.a
- Declared a dividend of Rs 3 per share

#### **New Product Development during the quarter**

Three-layered PET/PE packaging format with registered window lamination for a leading sugar manufacturer.



Stand-up 3D Pouch with registered window and press-to-close feature for ready-to-eat seafood packaging.



Superior oxygen & moisture barrier transparent BOPP film



Ultra-matte effect foil for highend home furnishings to deliver foil prints, metal embellished designs and brass finish.



Sparkle glitter effect film for decorative applications in carry bags, gift-wraps, premium gift boxes, textile laces, photo albums, etc.



FLEXCOAT AQUABAN water repellent coating for kraft paper for use in corrugation boxes.



FLEXCURE HFS over-printable coating for labelling applications specifically formulated to be applied in-line over wet or dry UV inks.



New generation UV ink Flexcure Sheetfed MT Series for offset application for metal packaging decoration.

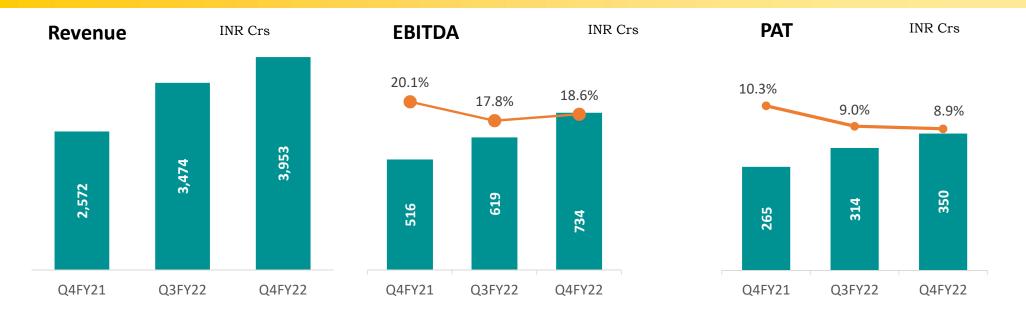


FLEXPRESS 10000 servo control liquid filling machine for Aseptic liquid packaging



# **Q4FY22 Financial Performance**





- Revenue rises by 54% to Rs 3,953 Crs in Q4FY22 vs the same quarter last year. During the same period, EBIDTA rose by 42% YoY to Rs 734 Crs and net profit increased by 32% to Rs 350 Crs
- Total production volume increased by 26% (YoY) in Q4FY22 to 1,60,475 MT and sales volume increased by 20% (YoY) in Q4FY22 to 1,64,079 MT. This led to the growth in revenue during the quarter.

### **Highlights for FY22**



- CRISIL Credit rating agency has upgraded Company's long term credit rating in April 2022 to AA- and short-term credit rating to A1+ with a stable outlook re-affirming strong financials.
- ❖ India Ratings has upgraded Company's long-term rating to IND AA- & short-term ratings to IND A1+, with stable outlook
- ❖ Commissioned 10.4-meter-wide BOPP film line in Hungary with 42,000 TPA production capacity
- Commissioned 10.6-meter wide BOPET film line in Nigeria with 45,000 TPA production capacity

#### New product development during the year

Flexible Packaging & Aseptic Packaging:

- ❖ 3D Bags with extra attachment of perforation to give children an easy-tear experience.
- Pre-formed pouch making machine with holographic strip integration within pre-printed films to arresting counterfeiting challenges & enhance packs' looks.
- \$ Standee spout pouches with BON and special grade PE to pour out hot tea delivered without spillage.
- Paper-based sustainable packaging laminate with registered hot stamping for Tetley's green tea bags.
- Three-layered PET/PE packaging format with registered window lamination for a leading sugar manufacturer.
- Stand-up 3D Pouch with registered window and press-to-close feature for ready-to-eat seafood packaging.







### **Highlights for FY22**



- High barrier mono-material recyclable bag for snack packaging
- ❖ MOPE based PE mono-polymer recyclable bag for large quantity rice packaging
- ❖ 50% Higher Barrier tree side sealed PET Film Pouch for frozen food packaging
- ❖ Holographic Lidding Foil with special invisible ink to arrest counterfeiting in pharma packs
- \* 'FLEXBOND WB' White water-based adhesive with superior bond strength and opacity for food and non-food packaging applications
- ❖ High on performance PU resin 'FLEXPAK 2765' for 1K matt coating on printed PET & BOPP films.
- Foil stamping aseptic packs to elevate aesthetics.
- ❖ Aseptic packs for dairy brand & ORS brand.

#### Films:

- Superior oxygen and moisture barrier metallized recyclable two-structure BOPP film 'B-TUH-M' with robust seal strength for food packaging applications.
- Multi-layered mono-material recyclable BOPP film 'B-TGM' with outstanding oxygen, aroma & moisture barrier for packing of dry food items in pouches and bags





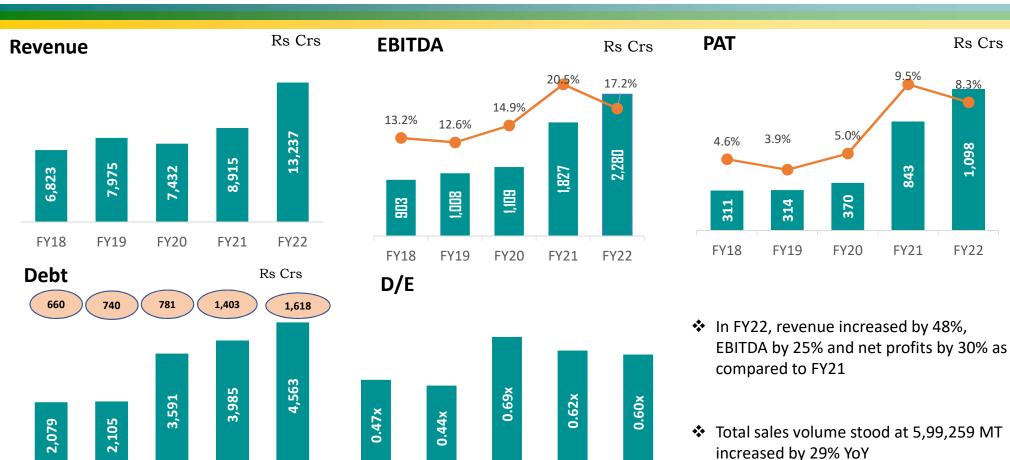






# 5-year Financial Performance





FY20

FY21

FY22

FY20

Cash Accruals

FY18

**FY19** 

FY21

FY22

FY18

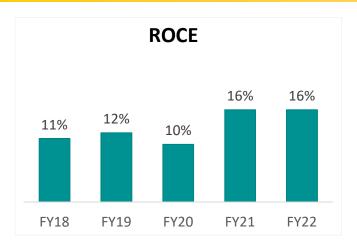
FY19

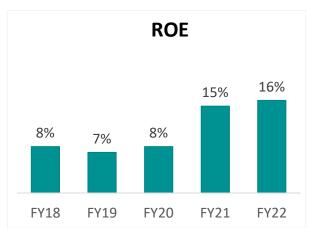
<sup>1.</sup> EBITDA = Revenue from Operations - Expenses + Depreciation + Finance Costs

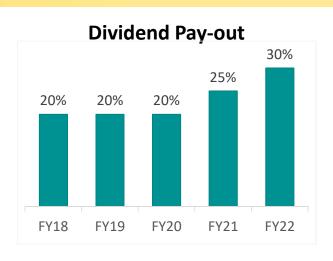
<sup>2.</sup> Debt includes long term borrowings (incl. current maturities), short term borrowings

### **Financial Performance Ratios**

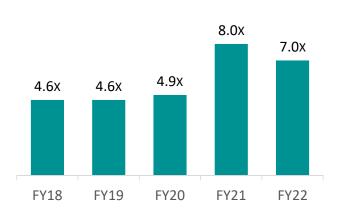








**EBITDA/Interest Expense** 



**Total Debt/EBITDA** 



**Net Debt/EBITDA** 



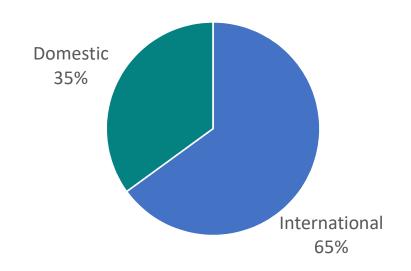
## **Debt Profile**



#### Debt Breakdown (March'22)

Particulars	INR Crore
Long Term Debt (incl. Current Maturities)	3,559
Working Capital	1,004
Total Debt	4,563

#### Split of Long-Term Debt (March'22)

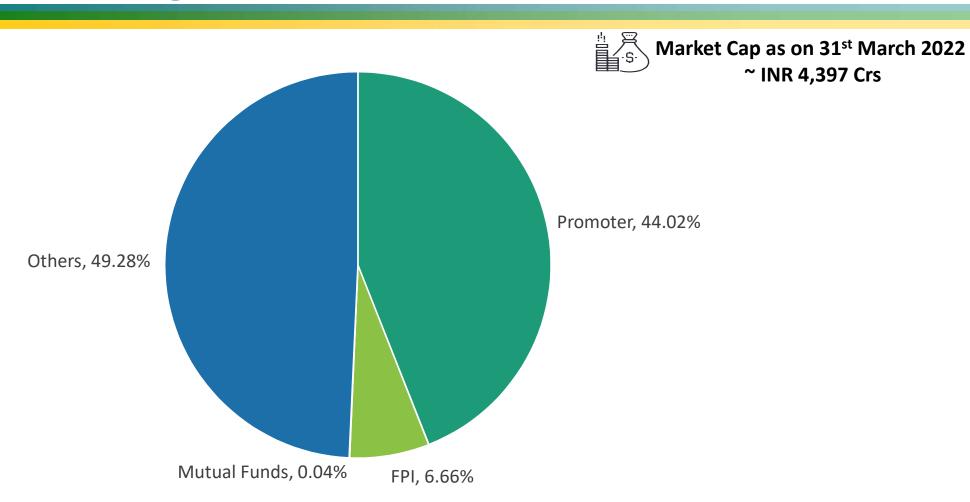


	KEY LENDERS		
Commercial Bank of Dubai	OLB Bank	Emirates NBD	IFCI
Qatar National Bank	BBVA	UniCredit Bank	UCO
PKO Bank	UniCredit	Woori	Kookmin
State Bank of India	PNB	J&K	Canara

# **Shareholding Pattern As of 31 March 2022**



~ INR 4,397 Crs



#### Outlook



- ❖ In next two years, additional volumes is expected to come from new capacities in Karnataka (BOPET and CPP) and Dubai (CPP)
- ❖ Investment of Rs 582 Crs in a greenfield project of 1,68 000 MTPA at Panipat, Haryana to be commission by April 2025. The project would manufacture pet chips for BOPET packaging films for captive consumption/third party sale. This would be fully funded through mix of debt and internal accruals
- ❖ Develop R&D strength to provide solutions in plastic packaging with advanced biodegradable solutions



**UFlex Limited** 

Address: A – 107 - 108, Sector - IV,

Noida - 201301 (U.P.), India.

Phone Nos.: +91 120 4012345 (30 Lines)

Fax No.: +91 120 2556040

Corporate Identification Number: L74899DL1988PLC032166

Email: <u>investorrelations@uflexltd.com</u>

Website: www.uflexltd.com

#### **Investor Relations Contact:**

Mr. Vinu Saini - Vice President Corporate Finance, M&A & Investor Relations

Email - vinu.saini@uflexltd.com

Mr. Abhishek Singh

Email - abhishek@uflexltd.com

Mr. Yusuf Nasrulla

Email - yusuf.nasrulla@uflexltd.com; Tel: +91 98193 18110



# **Annexures**

## **Consolidated Income Statement**



Income Statement		Actuals (in Rs. Cr)			Actuals (in Rs. Cr)	
Consolidated	Q4FY22	Q3FY22	Q4FY21	FY22	FY21	
Total revenue	3,953	3,474	2,572	13,237	8,915	
Cost of revenue	2,307	2,024	1,434	7,747	4,690	
Power& fuel	144	136	110	540	396	
Employee benefit expense	242	220	223	921	794	
Finance Costs	98	86	60	322	229	
Depreciation	140	135	120	537	456	
Other expense	526	476	288	1,749	1,208	
Total operating expense	3,457	3,077	2,235	11,816	7,773	
Profit / (Loss) before Exceptional items	496	398	336	1,420	1,142	
Exceptional items	38	0	0	38	0	
Profit / (Loss) before tax	458	398	336	1,382	1,142	
Tax	107	84	71	283	299	
Net profit/(Loss) after tax	351	314	265	1,099	844	

# **Consolidated Balance Sheet**



Providence and A to be Middle	Actuals (in Rs. Cr) Assets March 2022 March 2021			Actuals (in Rs. Cr)	
Equity and Liabilities			March 2022	March 2021	
Shareholders' Funds			Non-Current Assets		
Equity Share Capital	72	72	Fixed Assets		
Other Equity	6,624	5,484	(i) Property, Plant and Equipment	5,889	4,663
	6,696	5,557	(ii) Capital work-in-progress	662	1,509
			(iii) Investment Properties	11	12
iabilities			(iv) Right to use Assets	496	324
Ion-current liabilities			(v) Intangible assets	22	33
-inancial Liabilities			(vi) Intangible assets under development	8	8
i) Long Term Borrowings	3,072	2,807	Financial Assets		
ii) Lease Liabilities	210	47	(i) Investments	212	205
iii) Other financial liabilities	69	66	(ii) Long Term Loans	56	0
ong Term Provisions	32	29	(iii) Other Non-Current financial assets	85	83
Deferred tax liabilities (Net)	286	296	Other Non-Current Assets	310	252
Total Non-Current Liabilities	3,668	3,244	Total Non-Current Assets	7,751	7,091
Current liabilities			Current Assets		
inancial Liabilities			Inventories	1,831	1,151
i) Short Term Borrowings	1,491	1,178	Financial Assets		
ii) Lease Liabilities	14	8	(i) Trade receivables	3,511	2,401
iii) Trade payables	1,947	1,347	(ii) Cash and cash equivalents	540	517
iv) Other financial liabilities	273	240	(iii) Bank balances other than cash and cash equivalents above	48	99
Other current liabilities	171	134	(iv) Loans	20	30
hort Term Provision	25	25	(v) Other financial assets	50	31
Current Tax Liability	156	85	Other current assets	690	500
otal Current Liabilities	4,078	3,019	Total Current Assets	6,690	4,729
					18
otal Equity and Liabilities	14,441	11,820	Total Assets	14,441	11,820

# **Consolidated Cash Flow**



#### Actuals (in Rs. Cr)

Particulars	Mar-22	Mar-21
(A) Cashflow from operating activities	707	1,174
(B) Cashflow from investing activities	-951	-1,095
(C) Cashflow from financing activities	216	134
Net Increase in Cash and Cash equivalents (A+B+C)	-28	214
Opening Cash and Cash equivalents	616	402
Closing Cash and Cash equivalents	588	616